# **ROBUS**°

SURFACE FITTING

PORTAL LED CCT3



#### PRODUCT INFORMATION DOCUMENT

#### **FEATURES**

- Available in standard, emergency, sensor, and emergency + sensor versions
- Equipped with CCT switch allowing selection between 3000K, 4000K and 6500K
- Easy wiring though the double cable entries with added silicon grommets
- 4-way, twin push-in connector block for easy loop-in/ loop-out accessible via trap door in the base of the fitting
- Slim profile of 60mm height
- Sensor versions: Dip switches located on back of fitting to control: Detection area, hold time, lux setting, stand by time and stand by dimming level

#### **CONSTRUCTION**

- Polycarbonate base and opal diffuser
- Cold rolled steel mounting bracket
- Aluminium LED plate











OP 220 240 OPERATING VOLTAGE









CLASS

Product Code: RPO18CCT3-01 RPO18CCT3S-01 RPO18CCT3E-01 RPO18CCT3ES-01 Comparable to: 2x18W PL Fluorescent 2x18W PL Fluorescent 2x18W PL Fluorescent 2x18W PL Fluorescent 18.1/17.4/18.0 Total Power (W): 17.2/16.6/17.3 19.5/18.7/19.4 19.5/18.7/19.4 Power Factor: 0.9 0.9 0.6 0.6 1780/1980/1880 1710/1870/1760 1800/2000/1890 1710/1870/1760 Total Light Output (lm): Total Emergency Light Output (Im): NA NA 230 230 Efficacy (Im/cctW): 104/119/109 88/100/91 100/115/105 88/100/91 Lux at 1m (lux): 510/560/540 490/540/500 520/570/540 490/540/500 Emergency Lux at 1m (lux): NA NA 70 70 3000/4000/6500 3000/4000/6500 3000/4000/6500 3000/4000/6500 CCT (K): CRI: 80 80 80 80 IP: 54 54 54 54 -20 ≤ Ta ≤ +40 -20 ≤ Ta ≤ +40 0 ≤ Ta ≤ +40 0 ≤ Ta ≤ +40 Operation Temperature (°C): Inrush Current: 9A/3us 13.5A/100us 9A/3us 9A/3us RG Value: 0 0 0 0 SDCM: <6 <6 <6 <6 P<sub>ST</sub> LM: NA NA NA NA SVM: NA NA NA NA Energy Class: F F Rated Life to L70B50 (Hrs) 30000 30000 30000 30000 Dimensions ØxH (mm): 300x60 300x60 300x60 300x60 Weight (kg): 0.84 0.97 1.00

Separate Control Gear Information				
Type of Light Source:	LED	LED	LED	LED
Full Load Efficiency (%):	94	84	94	84
P <sub>NET</sub> (W):	NA	NA	NA	NA
Dimensions (mm):	63x36x20	77x68x15	63x36x20	77x68x15

Product is certified to all the relevant standards.

 $\label{please} \mbox{Please contact our technical department for market specific compliances}.$ 

PLEASE NOTE: INFORMATION IN THIS DOCUMENT MAY BE SUBJECT TO CHANGE WITHOUT PRIOR NOTICE

IRE: TEL: +353 1 709 9000
UK: TEL: 0800 973 220
AUS: TEL: +61 7 3890 5444
NZ: TEL: +64 03 668 5285

WEB: ROBUS.COM WEB: ROBUS.COM WEB: ROBUS.COM.AU WEB: ROBUSLED.CO.NZ



## SURFACE FITTING

## PORTAL LED CCT3 18W, IP54

## Cone Illuminance Diagram

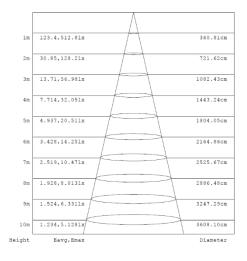
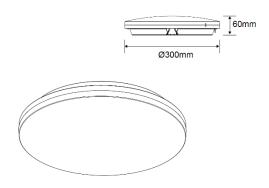


Diagram for RPO18CCT3-01 in 3000K. Other diagrams available on request

#### **Dimension Diagram**



#### Sensor Data

Time Off Delay:	5s/ 90s/ 5min/ 10min	
Illuminance Switching Range (Lux):	2lux/10lux/50lux/disabled	
Sensitivity Range (%):	50%/ 100%	
Stand By Dimming Levels:	20%/40%/100%	
Mounting Height (max):	6m	
Detection Zone Diameter (max):	14m	

## Polar Intensity Diagram

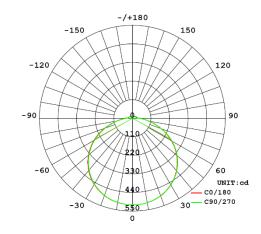


Diagram for RPO18CCT3-01 in 3000K. Other diagrams available on request

#### Accessories